School District

A community where character counts

2022-23 Budget Update

Finance Committee Meeting

June 8, 2022

2022-23 Budget Update

	2022-23 Prelim Budget	2022-23 Final Budget	
Revenues	\$138,923,533	\$140,277,469	
Expenditures	147,654,534	142,246,340	
Surplus/(Deficit)	(8,731,001)	(1,968,871)	

- Adjustments since May 11 meeting:
 - Staff Retirements, Reductions Salaries, Benefits, and Subsidy Adjustment
 - Assessment Changes and Homestead Subsidy from the State
 - Projection Increases for Real Estate Transfer Tax & Earnings on Investments
 - Federal program (Title) final allocations \$94k decrease

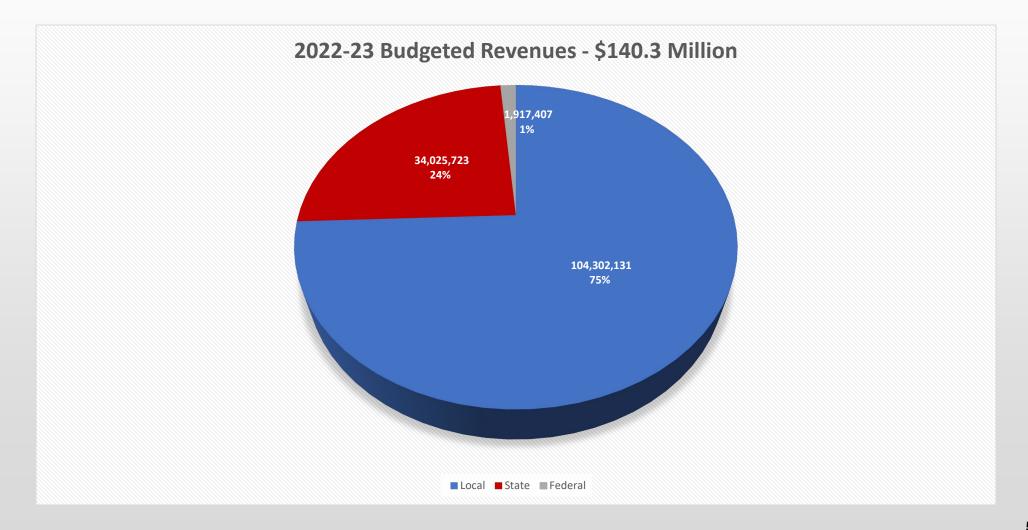
2022-2023 Budget Considerations

- State Revenues
 - Basic Ed Funding
 - Proposed Governor's Budget Increase \$1,854,800
 - Increase currently included in Proposed Final Budget 526,387
 - Special Ed Funding
 - Proposed Governor's Budget Increase \$516,878
 - Increase currently included in Proposed Final Budget \$129,220
- Additional retirements and staffing adjustments still possible
- Discussion of use of fund balance and final millage rate

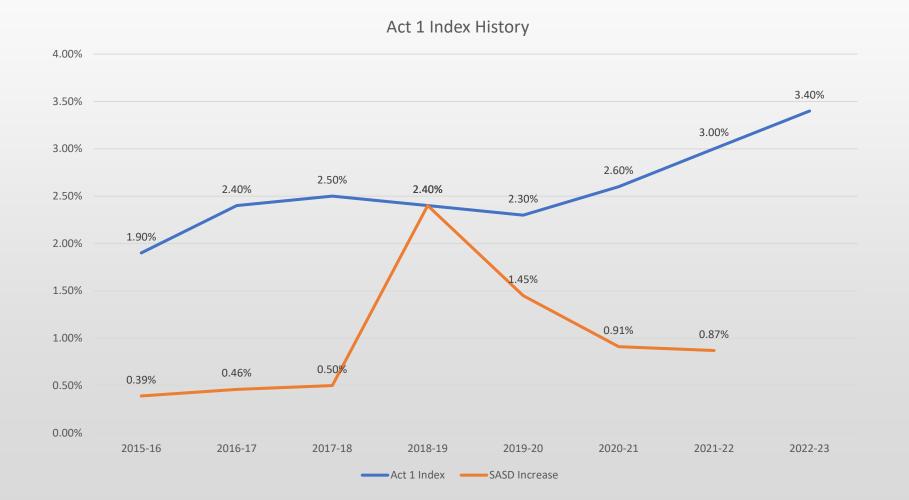
2022-23 Budget Considerations

	3.4%	2.9%	1.9%	0.9%	0.0%
Projected Starting Fund Balance	\$12,879,740	\$12,879,740	\$12,879,740	\$12,879,740	\$12,879,740
Revenues	140,277,469	139,842,272	138,971,879	138,101,485	137,317,773
Expenditures	142,246,340	142,246,340	142,246,340	142,246,340	142,246,340
Deficit	1,968,871	2,404,069	3,274,463	4,144,858	4,928,571
Projected Ending Fund Balance	10,910,869	10,475,671	9,605,277	8,734,882	7,951,169
% Fund Balance to Expenditures	7.67%	7.36%	6.75%	6.14%	5.59%
Months of Exp in Fund Balance	0.92	0.88	0.81	0.74	0.67
New Millage Rate	31.6235	31.4706	31.1648	30.8590	30.5837
Increase on Median Homestead	163.64	139.58	91.45	43.33	0.00

BUDGETED REVENUES

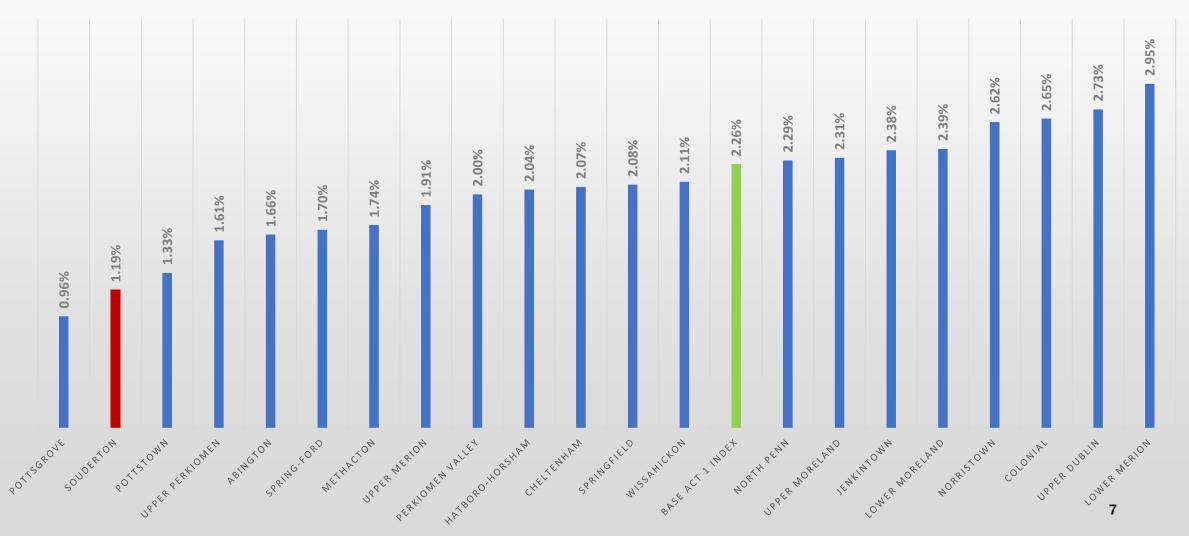


ACT 1 AND SASD INDEX HISTORY



LOCAL SCHOOL TAX INCREASE COMPARISON (2012-13 to 2021-22)

10 YEAR AVERAGE MILLAGE INCREASE



BUDGETED EXPENDITURES BY OBJECT

